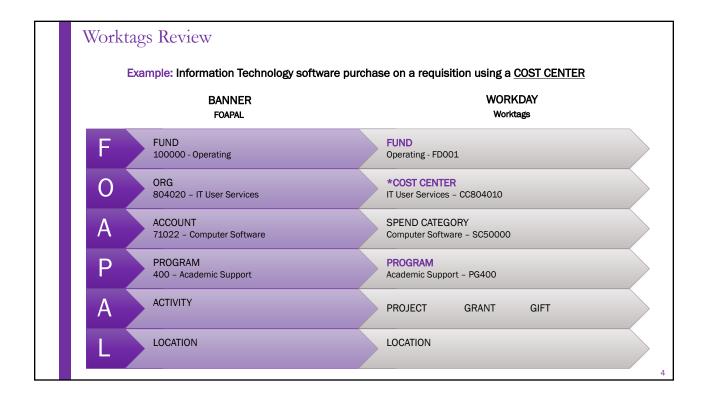
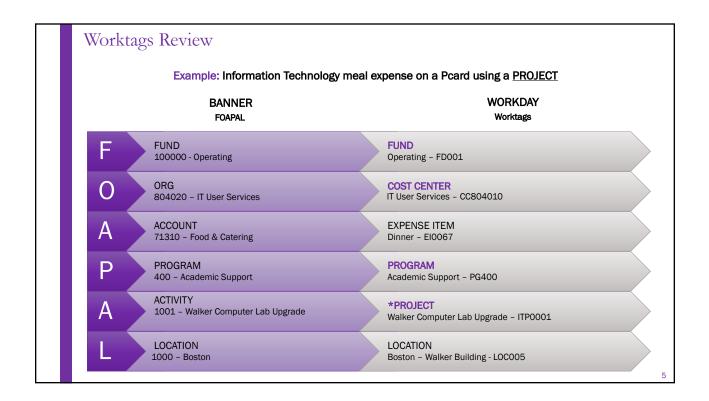
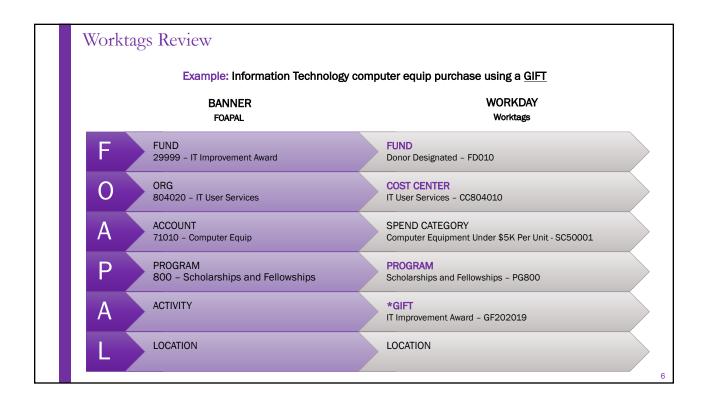


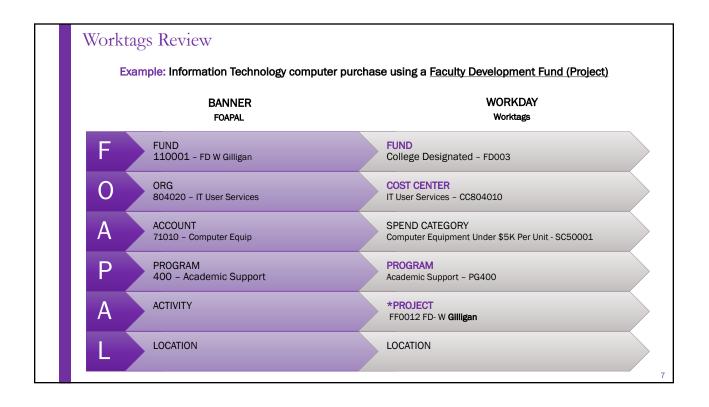
### Agenda · Worktag Review · Security Roles and Access to Reports Data Audit Reports Budget to Actuals Reports • FIN001 – Budget to Actuals by Cost Center FIN001a - Budget to Actuals by Cost Center – Direct Expenses FIN002 – Budget to Actuals by Fund FIN003 – Budget to Actuals by Project FIN005 – Budget to Actuals by Grant FIN008 – Budget to Actuals by Gift · Department Financials Dashboard Procurement Dashboard Expense Dashboard - Coming Soon! • Q&A 2

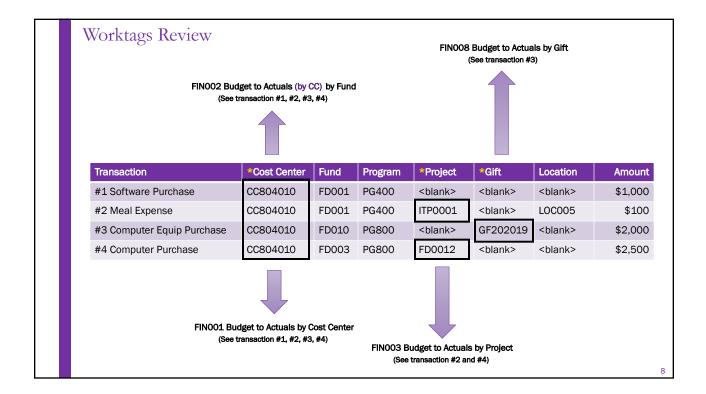




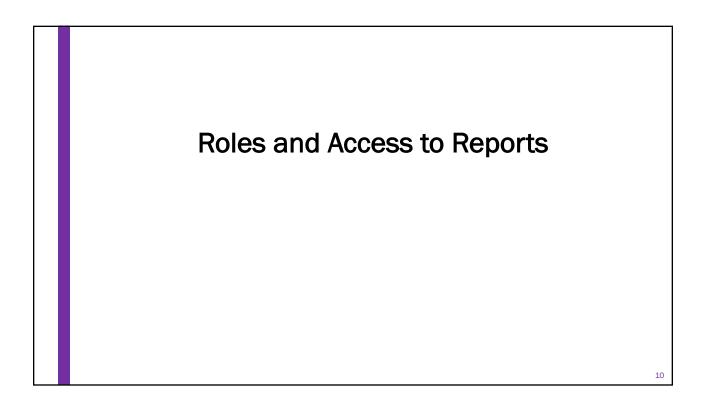


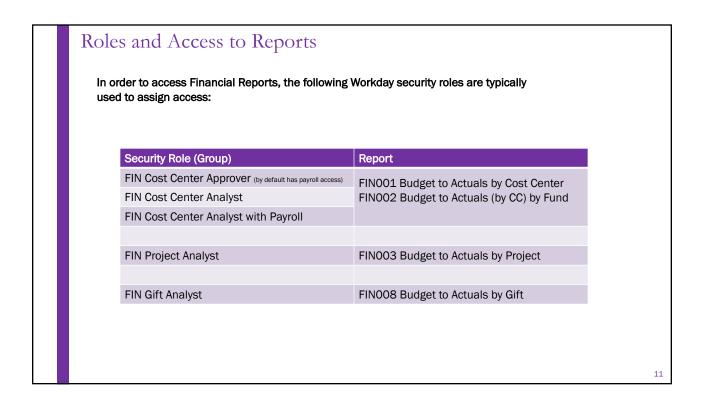


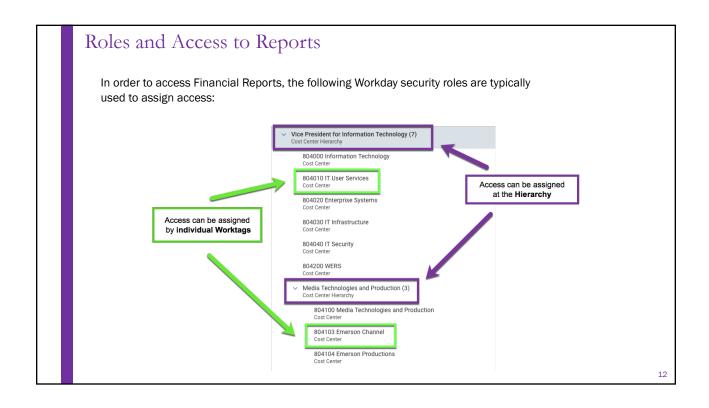




Quest	ion? Why doe Answer:			j <u>ect</u> and <u>G</u> neir own Bu		'*" ?	
		-			C		
Transaction	*Cost Center	Fund	Program	*Project	*Gift	Location	Amo
#1 Software Purchase	CC804010	FD001	PG400	<blank></blank>	<blank></blank>	<blank></blank>	\$1,C
#2 Meal Expense	CC804010	FD001	PG400	ITP0001	<blank></blank>	LOC005	\$1
#3 Computer Equip Purchase	CC804010	FD010	PG800	<blank></blank>	GF202019	<blank></blank>	\$2,0
#4 Computer Purchase	CC804010	FD003	PG800	FD0012	<blank></blank>	<blank></blank>	\$2,5







# **Data Audit Reports**

## Data Audit Reports

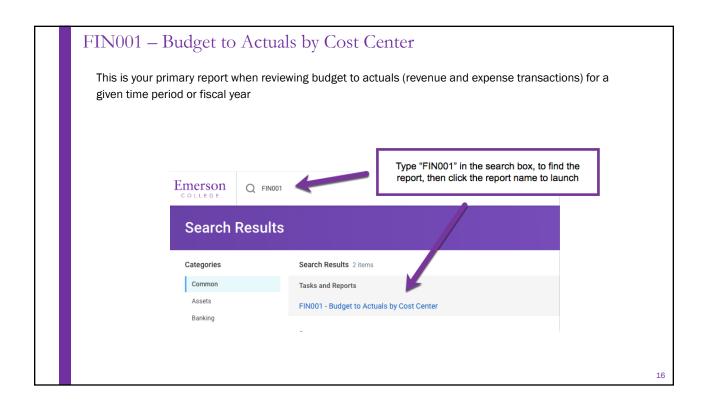
#### Data Audit

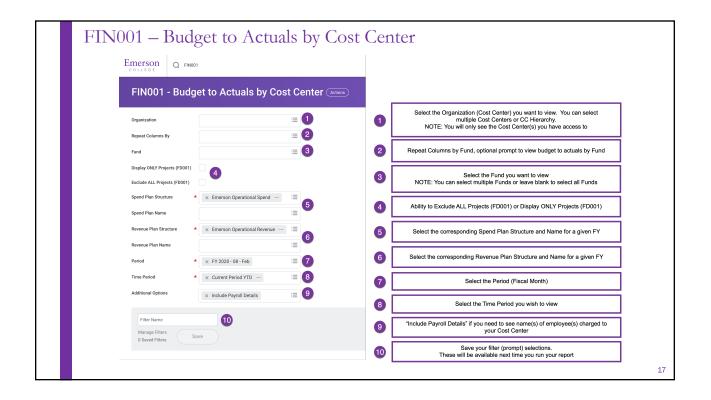
These reports provide a list of valid Worktags and associated attributes including manager name, description, and reference id among others. The following is a list of Data Audit Reports for users to access as needed:

Data Audit - Awards Data Audit - Awards with Grant & Rev Allocation Data Audit - College Designated Data Audit - Companies	COLLEGE	ta Audit Correction of a list of Data Audit reports
Data Audit - Cost Centers	Search Resu	lts
Data Audit - Funds	Categories	Search Results 17 items
Data Audit - Gifts	Common	Tasks and Reports
Data Audit - Gifts with Cost Center	Expenses	Data Audit - Awards
Data Audit - Grants	Grants	Data Audit - Awards with Grant & Rev Allocation
Data Audit - Locations	Organizations	
Data Audit - Programs	Payroll	Data Audit - College Designated
Data Audit - Projects	People	Data Audit - Companies
Data Audit - Revenue Categories	Processes	Data Audit - Cost Centers
Data Audit - Spend Categories	n .	
		14

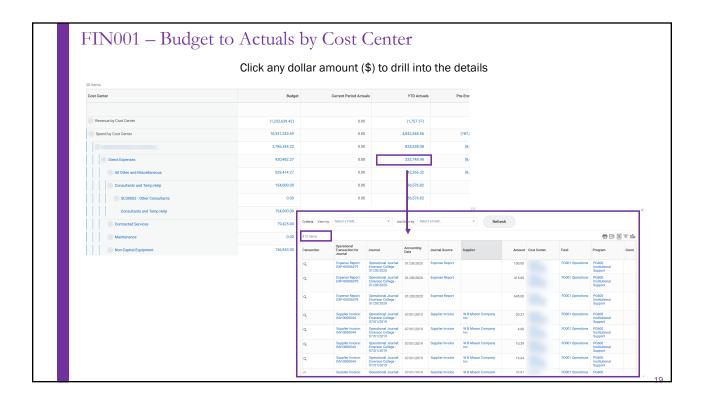
## FIN001 – Budget to Actuals by Cost Center

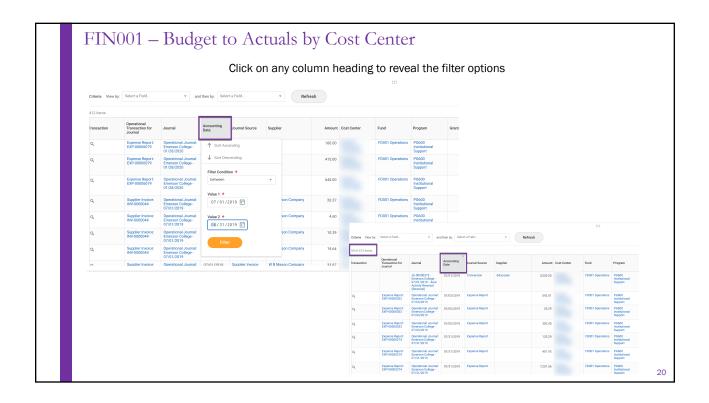
15





← FIN001 - Budget to Actuals b								
Details								
Organization Cost Center Hierarch	Revenue Plan Structure Emerson Open	Minoral Brancous						
Display ONLY Projects (FD001) No	Period FY 2020-08-							
Exclude ALL Projects (FD001) No	Time Period Current Period							
Spend Plan Structure Emerson Operational Spend								
			Г	Reqs	POs	Utilization of Budget t	o Actuals	
20 items			L					
Cost Center	Budget	Current Period Actuals	YTD Actuals	Pre-Encumbrance	Encumbrance	Utilization	% Utilized	
Revenue by Cost Center	Revenue and Spend Category Hierarchies	0.00	(1,757.57)	0.00	0.00	(1,757.57)	0.14%	(
Spend by Cost Center		0.00	4,842,548.56	(187,802.35)	610,995.84	5,265,742.05	50.00%	
0	2,786,344.22	0.00	828,538.08	(8,452.00)	51,113.46	871,199.54	31.27%	
Drect Expenses	2,786,344,22 930,482,27	0.00	828,538.08 233,748.98	(8,452.00) (8,452.00)	51,113.46 132,600.96	871,199.54 357,897.94	31.27% 38.46%	
Direct Expenses     Al Other and Miscellameous								
	930,482.27	0.00	233,748.98	(8,452.00)	132,600.96	357,897.94	38.46%	
All Other and Miscellaneous	930,462.27 520,414.27	0.00	233,748.98 42,256.32	(8,452.00) (8,452.00)	132,600.96 14,381.03	357,897.94 48,195.35	38.46% 9.10%	
Al Other and Miscellaneous     Consultants and Temp Help	930,482,27 529,414,27 154,000,00	0.00	233,748.98 42,266.32 86,576.82	(8,452.00) (8,452.00) 0.00	132,600.96 14,381.03 118,219.93	357,897,94 48,195,35 204,796,75	38.46% 9.10% 132.98%	
All Other and Miscellaneous     Consultants and Temp Help     SC30002 - Other Consultants	000,442,27 594,14,27 154,000,00 0,00	0.00 0.00 0.00	233,748,98 42,266.32 86,576.82 80,576.82	(8,452.00) (8,452.00) 0.00 0.00	132,600.96 14,381.03 118,219.93 118,219.93	357,897,94 48,195,35 204,796,75 204,796,75	38.46% 9.10% 132.98% 0.00%	
Al Other and Miscellaneous     Consultants and Temp Help     S20002 - Other Consultants     Consultants and Temp Help	000,442,27 509,442,27 154,000,00 0,00 154,000,00	0.00 0.00 0.00 0.00	233,748,98 42,266.32 86,576.82 80,576.82 0.00	(8.452.00) (8.452.00) 0.00 0.00 0.00	132,600,96 14,381,03 118,219,93 118,219,93 0,00	357,897,94 48,195,35 204,796,75 204,796,75 0.00	38.46% 9.10% 132.98% 0.00%	



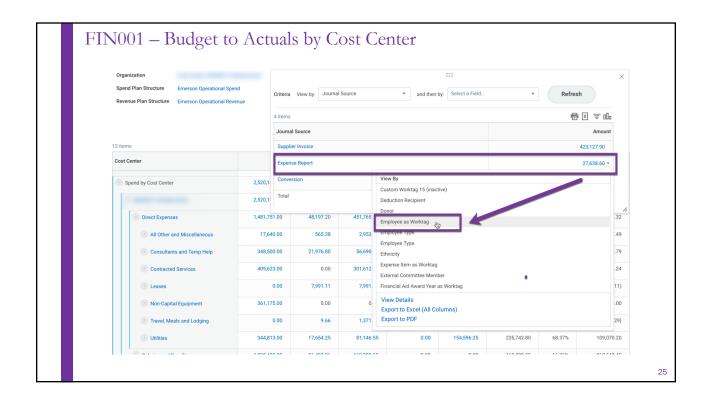


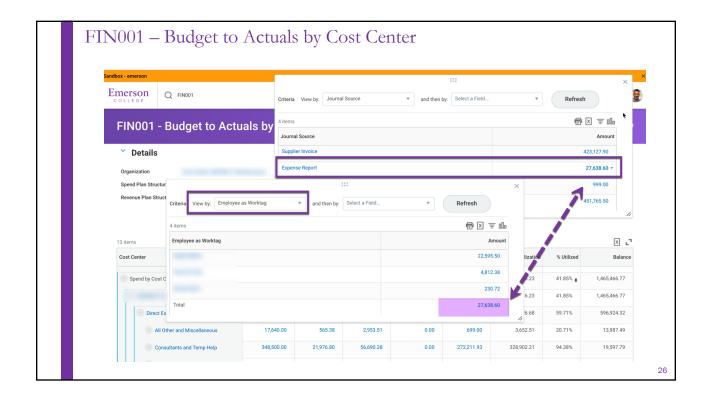
	uget to Actua	als by Cos	t Center	Actions		×
✓ Details						
Organization		Peri	od EV 2020	- 03 - Sept	View By	
-	Francisco Occupitore I Occupit				Item	
Spend Plan Structure	Emerson Operational Spend		e Period Current F	Period YTD	Job Category	
Revenue Plan Structure	Emerson Operational Revenu	e			Job Level	
					Job Profile	
					Job Paquisition	
12 itome				[	Job Requisition Journal Source	
				[	Job Paquisition	
13 items Cost Center		Budget	Period Actuals	Actuals	Journal Source	
Cost Center		-			Joh Remulcition Journal Source & Journal Status Lease Expense Recognition	
		Budget 2,520,183.00	Period Actuals	Actuals 621,655.05	Journal Source	
Cost Center		-			Journal Source & Source Source Source Lesse Expense Recognition Ledger/Budget Period Ledger	
	-	2,520,183.00	104,694.26	621,655.05	Journal Source	
Cost Center Spend by Cost Center Direct Expense	-	2,520,183.00 2,520,183.00	104,694.26 104,694.26	621,655.05 621,655.05	Journal Source Journal Status Lease Expense Recognition Ledger/Budget Period Ledger View Details Export to Excel (All Columns)	13,987
Cost Center Spend by Cost Center Direct Expense All Other a	25	2,520,183.00 2,520,183.00 1,481,751.00	104,694.26 104,694.26 48,197.20	621,655.05 621,655.05 451,765.50 -	Journal Source Journal Status Lease Expense Recognition Ledger View Details Export to Excel (All Columns) Export to PDF	

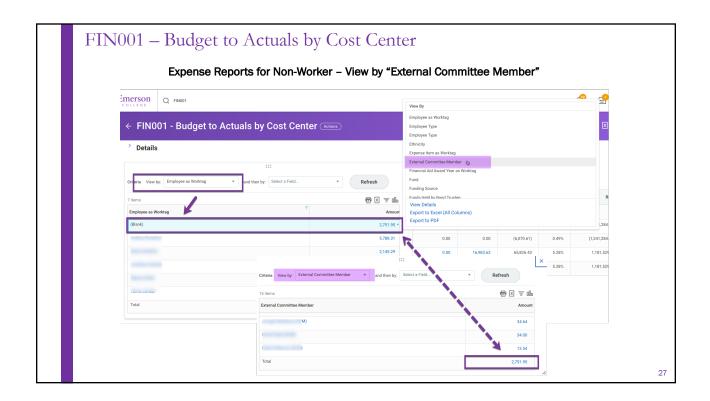
						0 0 0 0 0 0			
FIN001 - Budge	et to Actuals		View by: Journal S	ource	<ul> <li>and then by</li> </ul>	Select a Field	¥	Refresh	
✓ Details		4 items						6	X =
Organization		Journal	Source						Amo
Spend Plan Structure Emers	son Operational Spend	Supplie	r Invoice					4	423,127.90
Revenue Plan Structure Emers	son Operational Revenue	Expens	e Report						27,638.60
		Conver	sion						999.00
13 items		Total						4	451,765.50
Cost Center		Budget	Period Actuals	Actuals	Pre-Encumbrance	Encumbrance	Utilizati	% Utilized	
Spend by Cost Center	2,	520,183.00	104,694.26	621,655.05	(68,299.23)	501,360.41	1,054,716.23	41.85%	1,465
	2,	520,183.00	104,694.26	621,655.05	(68,299.23)	501,360.41	1,054,716.23	41.85%	1,465
Direct Expenses	1,	481,751.00	48,197.20	451,765.50 🔻	(6.0;299.23)	501,360.41	884,826.68	59.71%	596
Direct Expenses		17,640.00	565.38	2,953.51	0.00	699.00	3,652.51	20.71%	13
All Other and Misc	ellaneous								
		348,500.00	21,976.80	56,690.28	0.00	272,211.93	328,902.21	94.38%	19

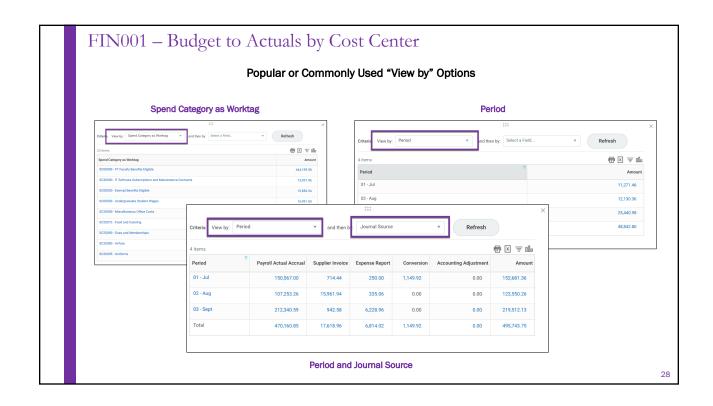
FIN001 - Budget to Actua		View by: Journal	Source	and then b	y; Select a Field	v	Refres	h
✓ Details	4 items						•	×≡∎
Organization	Journa	al Source					_	Amoun
Spend Plan Structure Emerson Operational Spend Revenue Plan Structure Emerson Operational Revenu		ier Invoice	G					423,127.90 -
	Expen	rsion		View By Student Waiver Item as Wo Summary Period	- orktag			
13 items	Total			Supervisory Org				
Cost Center	Budget	Period Actuals	А	Supervisory Organization Supplier as Worktag				
Spend by Cost Center	2,520,183.00	104,694.26	621,655	Supplier Contract Supplier Contract				
	2,520,183.00	104,694.26	621,655	Supplier Contract Base				
Direct Expenses	1,481,751.00	48,197.20	451,765	Tax Applicability Tax Authority				
All Other and Miscellaneous	17,640.00	565.38	2,953	View Details Export to Excel (All Co	lumns)			
Onsultants and Temp Help	348,500.00	21,976.80	56,690	Export to PDF				
	409,623.00	0.00	301,612.76	(68,299.23)	73,853.23	307,166.76	74.99%	102,4

Organization			***				
	Operational Spend Operational Revenue	Criteria View by: Journal Source	and then by: Select a F	ield	•	Refresh	
		4 items				e x = d	٥
		Journal Source				Amou	ıt
13 items		Supplier Invoice				423,127.90	1
Cost Center				>	<	27,638.60	T.
Spend by Cost C Criteria View	w by: Supplier as Worktag	and then by: Select a Field	▼ Refresh			999.00	
17 items						451,765.50	
Direct Ex Supplier as V	Vorktag			Amount	3 5	59.71 596,9	24.32
All Ot Internet2				5,000.00	1 2	0.71% 13,9	87.49
Cons Cogent Com	munications, Inc.			4,950.00	1	4.38% 19,5	97.79
Contr RCN Telecon	m Services LLC			4,000.00	5 7	4.99% 102,4	56.24
Lease BlueCore Ne	tworks			2,653.00	1	0.00% (7,9	91.11)
Non-( Lucid Softw	are Inc.			2,000.00	-	0.00% 361,7	75.00
Trave Accu-Tech C	Corporation			1,020.00	,	0.00% (1,3	71.29
Utiliti				423,127.90	) 6	68.37% 109,0	70.20
					// 9.55 1		42.45

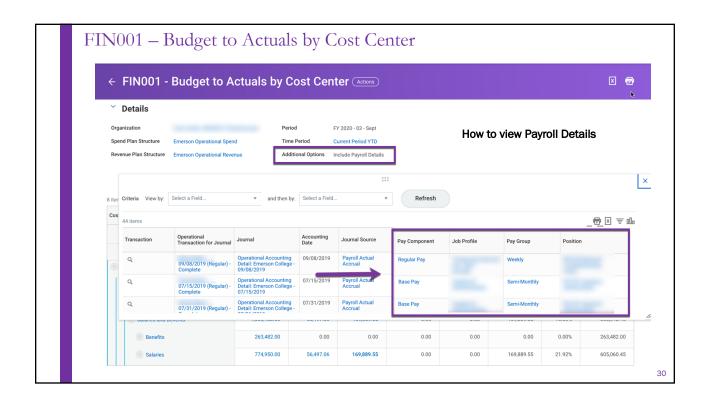


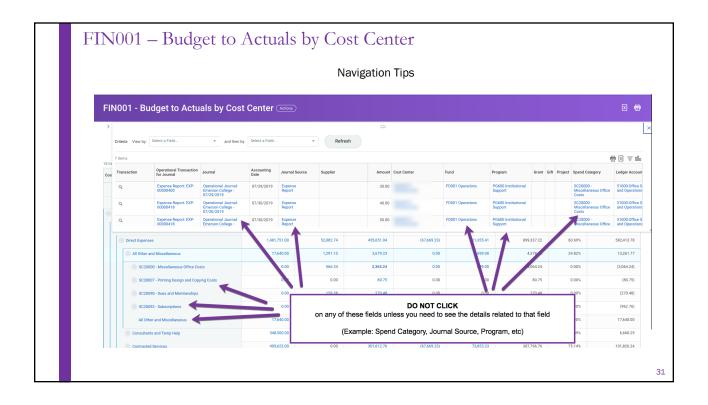


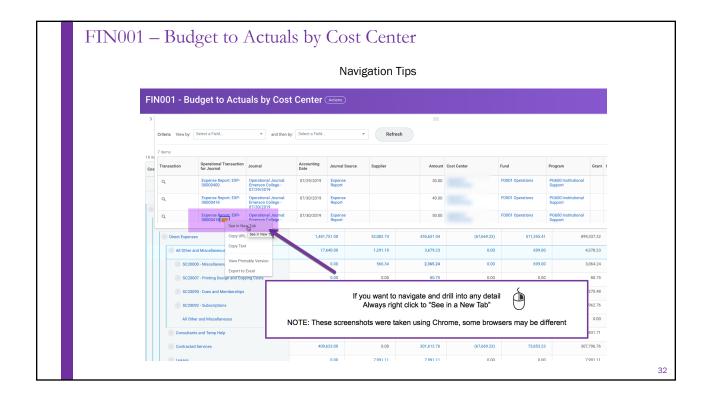




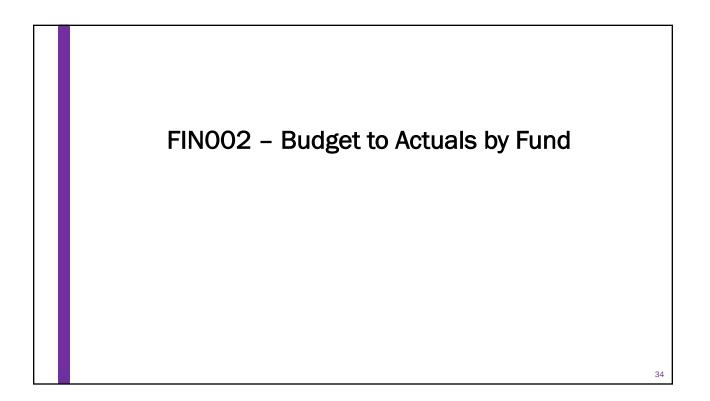
FIN001 - Budge	t to Actuals by Cost Cer																		
Organization	$\times$ Cost Center Hierarchy :=																		
Repeat Columns By	× Fund 🗄					Re	enea	at C	olun	nn	s B	V:	FUI	ND					
Fund	× FD001 Operations ··· :::::::::::::::::::::::::::::::::	I										<b>J</b> - 1							
Display ONLY Projects (FD001)																			
Exclude ALL Projects (FD001)	← FIN001 - Bud	get to Actu	als by	Cost Ce	nter (Actiona														
	○ Details																		
	Organization	ost Center Hierarci		Spi	nd Plan Structure	Emerson Operational S	end												
	Repeat Columns By F	und		Ber	enue Plan Structure	Emerson Operational R	NECLE												
	Fund	0001 Operations																	
				Per	lod	FY 2020 - 08 - Feb													
		0003 College Designated			e Period	FY 2020 - 08 - Feb Oursent Period YTD													
	F	0003 College Designated 0024 Plant and Capital																	
	F Display ONLY Projects (FD001) N	0003 College Designated 0024 Plant and Capital Io																	
	F	0003 College Designated 0024 Plant and Capital Io																	
	F Display ONLY Projects (FD001) N	0003 College Designated 0024 Plant and Capital Io																	
	F Display ONLY Projects (FD001) N	0003 College Designated 0024 Plant and Capital Io																	
	F Display ONLY Projects (FD001) h Exclude ALL Projects (FD001) h	0003 College Designated 0024 Plant and Capital Io						C	FD003 College Des	gnated							FDE01 Operations		
	F Display ONLY Projects (FD001) h Exclude ALL Projects (FD001) h	0013 College Designated 0024 Plant and Capital Io	ital	Tin		Ourment Period YTD	% Utilized	Balance	FD003 College Des	gnated Current Period Actuals	VTD Actuals for	Pre- curribrance	incumbrance	Utilization	% Ubized	Balance	FDE01 Operations Budget	Current Period Actuels	YTD Actuals
	F Display ORLY Projects (FDDD1) h Disclark ALL Projects (FDDD1) h	D003 College Designated 0024 Plant and Capital Io Io	ital Gurrent Period	Tin	e Period	Ourment Period YTD	% Utilized			-	VTD Actuals Er	Pre- currbrance	Encumbrance	Utilization	%. Utilized			Current Period Actuels	YTD Actuals
	p Display ONCY Projects (75501) Enclude ALL Projects (75501) 11 Illionne Ceel Center Bionenau My Cool Center	ED024 Plant and Capital ED024 Plant and Capital ED024 Plant and Capital ED024 Plant and Capital Ed024 Plant and Capital (1,182,667.00)	tal Current Period Aosualo	VTD Actuals Es 0.000	Pre- sumbrance Encur 0.00	Carrent Period YTD brance Utilization 0.00 0.00	0.00%	Balance (1.132.057.00)	Budget (102,000.03)	Current Period Actuals	0.00	0.00	0.00	0.00	0.00%	Balance (100,000.00)	Badget	0.00	0.00
	Dauphay SHEEY Projects (17 DODA) ) . Bachada ALL Projects (17 DODA) ) . 11 Ilineta.	0003 College Designmed 0024 Plant and Capital 0 ED024 Plant and Capital Budget (1,152,667.00) 1,152,667.00	Rad Darrent Actuals 0.00 0.00	YTD Actuals         ga           0.00         1           160,495.48         2	Prec Escan 0.00 35.15	Cameri Period YTD brance UBBastion 0.00 0.00 194,654.08	0.00%	Balance (1.132.057.00) 947,402.92	Budget (101.000.01) 103.000.00	Current Pariod Actuals 0.00 0.00	0.00	0.00	0.00	0.00	0.00%	Balance (100,000.00) 100,000.00	Budget 0.00 9,298,604.27	0.00	0.00
	Tabulay OVC Project (1700) Tabulay OVC Project (1700) Tabulay OVC Project (1700) Tabulay OVC Project (1700) Tabulay OVC Context Tabulay OVC Conte	0003 CHapp Designment 0024 Flant and Copital 10 FDD2A Plant and Copital 10 FDD2A Plant and Cop Rudget 1182,667.00 1.182,667.00 1.182,667.00	tal Current Period 0.00 0.00 0.00	YTD Actuals         ga           0.000         100,455.480         100,455.480	Period           Prese         Recur           0.00         0.01           0.00         35.11           0.00         35.11	Current Period YTD brance bran	0.00%	Balance (1.132.057.00) 947,402.92 947,402.92	Budget (100,000.00) 100,000.00 0.00	Current Period Actuals	0.00	0.00	0.00	0.00	0.00%	Balance (100,000.00) 100,000.00 0.00	Budget 0.00 9,298,604.27 1,658,704.80	0.00	0.00 4,692,947.08 678,936.60
	Papely SQLY Project ((1901)) A Botale ALL Project (1900) A 11 Items Cost Center Remanual ty Caul Center Series Speed to Caul Center	0000 Order Designed Autor 10 0 10	tal Parisa 0.00 0.00 0.00 0.00	10.000 100,456.48 2,631.00	Penedel           Presedel           Presedel           Presedel           Presedel           Oto           O	Current Period YTD           Annore         Unitation           Annore         Unitation           Annore         1846408           Annore         1846408           Annore         1842710	0.00% 16.31% 16.31% 25.64%	Balance (1.132.057.00) 947,402.92 947,402.92 345,937.75	Eudget (100,000.00) 100,000.00 0.00	Current Period Actuals 0.00 0.00 0.00 0.00	0.00 0.00 0.00 0.00	0.00	0.00 0.00 0.00 0.00	0.00 0.00 0.00 0.00	0.00%	Balance (100,000.00) 100,000.00 0.00	Badget 0.00 9,298,604.27 1,658,704.80 464,685.00	0.00 0.00 0.00 0.00	0.00 4.692,947.08 678,936.60 231,011.98
	Elevelar 4000 Theylers (2000) A	00000000000000000000000000000000000000	Image: Contract of the second secon	VTD Actual         a           100,456.40         2           100,456.40         2           2,461.00         2           0,000         2	Preside         Factor           0.00         0.00           0.00         0.511           0.00         35.11           0.00         35.11           0.00         35.11           0.00         35.11           0.00         35.11	Current Persof YTD Current Persof YTD Current Persof YTD Current Person YTD Current Perso	0.00% 16.31% 16.31% 25.64% (12.22%)	Balance (1.132.057.00) 947,402.92 947,402.92 345,937,75 748,329.65	Budget (100,000,00) (100,000,00 (0,00 (0,00 (0,00)	Current Puried Actuals 0.00 0.00 0.00 0.00	0.00	0.00	0.00 0.00 0.00 0.00	0.00 0.00 0.00 0.00 0.00 0.00	0.00% 0 0.00% 0 0.00% 0 0.00% 0	Balance 00.000,001) 00.00 00.0 00.0	Badget 0.00 9:298;604:27 1.658;704:80 464;685:00 0.00	0.00	0.00 4,692,947,08 678,936,60 231,011,98 0.00
	Papely SQLY Project ((1901)) A Botale ALL Project (1900) A 11 Items Cost Center Remanual ty Caul Center Series Speed to Caul Center	0000 Order Designed Autor 10 0 10	Image: Contract of the second secon	10.000 100,456.48 2,631.00	Preside         Factor           0.00         0.00           0.00         0.511           0.00         35.11           0.00         35.11           0.00         35.11           0.00         35.11           0.00         35.11	Current Period YTD           Dataseze         Ustilization           000         104/0540           000         104/0540           000         104/0540           000         104/0540           000         104/0540           000         104/0540	0.00% 16.31% 16.31% 25.64%	Balance (1.132.057.00) 947,402.92 947,402.92 345,937.75	Eudget (100,000.00) 100,000.00 0.00	Current Period Actuals 0.00 0.00 0.00 0.00	0.00 0.00 0.00 0.00	0.00	0.00 0.00 0.00 0.00	0.00 0.00 0.00 0.00	0.00%	Balance (100,000.00) 100,000.00 0.00	Badget 0.00 9,298,604.27 1,658,704.80 464,685.00	0.00 0.00 0.00 0.00	0.00 4.692,947.08 678,936.60 231,011.98
	Elevelar 4000 Theylers (2000) A	00000000000000000000000000000000000000	Image: Contract of the second secon	VTD Actual         a           100,456.40         2           100,456.40         2           2,461.00         2           0,000         2	Peeds	Current Persof YTD Current Persof YTD Current Persof YTD Current Person YTD Current Perso	0.00% 16.31% 16.31% 25.64% (12.22%)	Balance (1.132.057.00) 947,402.92 947,402.92 345,937,75 748,329.65	Budget (100,000,00) (100,000,00 (0,00 (0,00 (0,00)	Current Puried Actuals 0.00 0.00 0.00 0.00	0.00	0.00	0.00 0.00 0.00 0.00	0.00 0.00 0.00 0.00 0.00 0.00	0.00% 0 0.00% 0 0.00% 0 0.00% 0	Balance 00.000,001) 00.00 00.0 00.0	Badget 0.00 9:298;604:27 1.658;704:80 464;685:00 0.00	0.00 0.00 0.00 0.00 0.00 0.00 0.00	0.00 4,692,947,08 678,936,60 231,011,98 0.00
	Elevelar 4000 Theylers (2000) A	0000 Colege Despendence Protocol Part and Copy of Protocol Part and Part	Parties         Opened for the second se	YTD Actual         ga           100,000         24           100,000         2           100,000         2           100,000         2           100,000         2           100,000         2           100,000         2           100,000         2           100,000         2           100,000         2	Period         Period           underse         Period           0.0         35.11           0.00         35.11           0.00         35.11           0.00         116.64           0.00         116.64           0.00         116.64           0.00         116.64           0.00         116.64           0.00         116.64	Operation         Operation <t< td=""><td>0.00% 16.31% 16.31% 25.64% (12.22%) 0.00%</td><td>Balance (1,132,057,00) 947,402,92 947,402,92 346,937,75 748,329,65 (146,084.48)</td><td>Budget (100,000.00) 100,000.00 0.00 0.00 0.00</td><td>Current Period 0.00 0.00 0.00 0.00 0.00 0.00</td><td>0.00 0.00 0.00 0.00 0.00 0.00</td><td>0.00</td><td>0.00 0.00 0.00 0.00 0.00 0.00 0.00</td><td>0.00 0.00 0.00 0.00 0.00 0.00 0.00</td><td>0.00% 0.00% 0.00% 0.00% 0.00%</td><td>Balance (100,090,00) 100,090,00 0.00 0.00 0.00</td><td>Budget 0.00 9,298,604.27 1.0553,704.80 454,695.00 0.00 1,189,019.80</td><td>0000 0000 0000 0000 0000 0000</td><td>0.00 4.692,947.08 678,936.60 231,011.98 0.00 447,926.62</td></t<>	0.00% 16.31% 16.31% 25.64% (12.22%) 0.00%	Balance (1,132,057,00) 947,402,92 947,402,92 346,937,75 748,329,65 (146,084.48)	Budget (100,000.00) 100,000.00 0.00 0.00 0.00	Current Period 0.00 0.00 0.00 0.00 0.00 0.00	0.00 0.00 0.00 0.00 0.00 0.00	0.00	0.00 0.00 0.00 0.00 0.00 0.00 0.00	0.00 0.00 0.00 0.00 0.00 0.00 0.00	0.00% 0.00% 0.00% 0.00% 0.00%	Balance (100,090,00) 100,090,00 0.00 0.00 0.00	Budget 0.00 9,298,604.27 1.0553,704.80 454,695.00 0.00 1,189,019.80	0000 0000 0000 0000 0000 0000	0.00 4.692,947.08 678,936.60 231,011.98 0.00 447,926.62





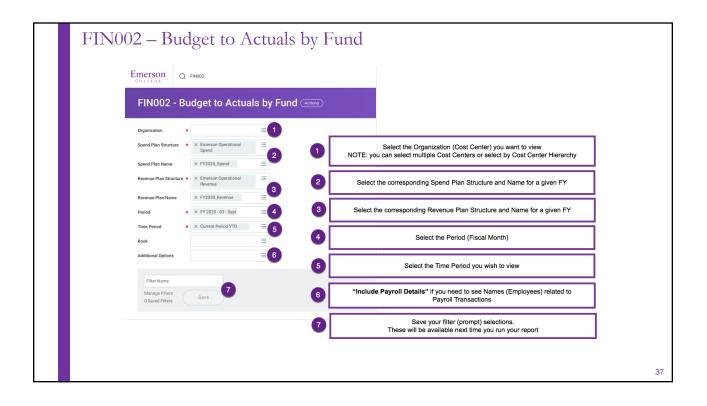


← FIN001a -	Budget to Actuals by Co	ost Center - Direct Expens	Ses Actions					×
☑ Details								
Organization	Cost Cente	Spend Plan Structure	Emerson Operational Sper	nd				
Fund	FD001 Operations	Period	FY 2020 - 10 - Apr					
Display ONLY Projects (FD00	1) No	Time Period	Current Period YTD					
Cost Center		Budget	YTD Actuals	Pre-Encumbrance	Encumbrance	Utilization	% Utilized	
		buuget						
Direct Expenses by Cost	Center	264,866.29	233,637.69	0.00	1.45	233,639.14	88.21%	31,
Direct Expenses by Cost	Center	264,866.29 264,866.29	233,637.69 233,637.69	0.00	1.45	233,639.14 233,639.14	<ul> <li>88.21%</li> <li>88.21%</li> </ul>	
Direct Expenses by Cost     SC20000 - Miscel								31
0	Ianeous Office Costs	264,866.29	233,637.69	0.00	1.45	233,639.14	88.21%	31
SC20000 - Miscel	laneous Office Costs d Research Supplies	264,866.29	233,637.69 77,486.11	0.00	0.00	233,639.14 77,486.11	88.21% 0.00%	31 (77,
<ul> <li>SC20000 - Miscel</li> <li>SC20001 - Lab an</li> </ul>	laneous Office Costs d Research Supplies ape	264,866.29 0 0	233,637.69 77,486.11 90.99	0.00	1.45 0.00 0.00	233,639.14 77,486.11 90.99	88.21% 0.00%	31,
SC2000 - Miscel SC20001 - Lab an SC20003 - Film Ta	laneous Office Costs d Research Supplies ape	264,866.29 0 0 0	233,637.69 77,486.11 90.99 19.98	0.00 0.00 0.00	1.45 0.00 0.00 0.00	233,639.14 77,486.11 90.99 19.98	<ul> <li>88.21%</li> <li>0.00%</li> <li>0.00%</li> </ul>	31, (77,4
SC2000 - Missel     SC2000 - Missel     SC2000 - Lab an     SC20003 - Fim Ti     SC20004 - Books     SC20004 - Books     SC20005 - Uniform	laneous Office Costs d Research Supplies ape	264,866.29 0 0 0 0	233,637.69 77,486.11 90.99 19.98 179.96	0.00 0.00 0.00 0.00 0.00	1.45 0.00 0.00 0.00 0.00	233,639.14 77,486.11 90.99 19.98 179.96	<ul> <li>88.21%</li> <li>0.00%</li> <li>0.00%</li> <li>0.00%</li> </ul>	31,1 31,2 (77,4 ( ( ( ( ( ( ( ( ( ( ( ( ( ( ( ( ( ( (

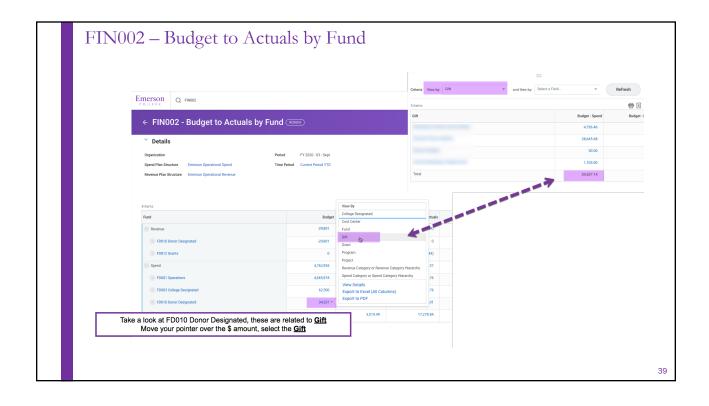


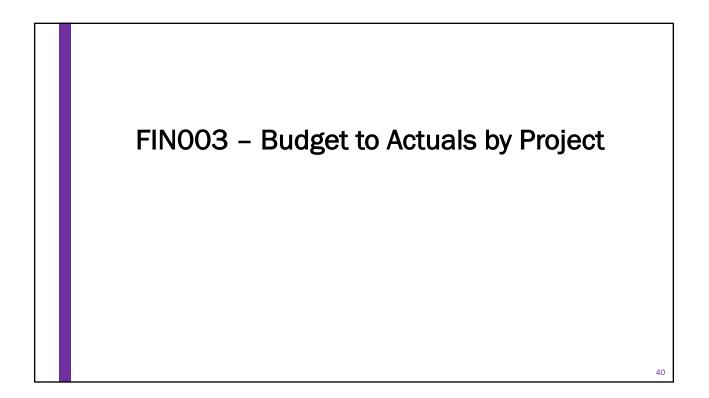
FIN002 – Budget to Actua	ıls by Fund	
Use this report to get a listing of all F	unds (Funding Sources) assigned to a Cost Center.	
Emerson COLLEGE Q FINO02	Type "FIN002" in the search box, to fi report, then click the report name to b	
Search Results		
Categories	Search Results 2 items	
Common	Tasks and Reports	
Assets	FIN002 - Budget to Actuals by Fund	
Banking Expenses	Common	
		35

	FUND Definitions and Use Cases	
Workday Description	Definition	Other Required Worktag
Operations - FD001	The College's annual operating budget. Cost centers will generally code their revenue and expenses to this fund.	
College Designated - FD003	The College has funds set aside for certain purposes as shown in the "College Designated" Worktag list. When using this fund, a "College Designated" custom Worktag must also be added to the transaction. The exceptions for this rule are: 1. Principal Investigator F&A cost center amounts are used, in which case no "College Designated" custom Worktag should be used. 2. College Designated quasi-endowment spendable gifts with IDs GF5001X. 3. A Faculty Development Fund Project is used.	College Designated Worktag required (exceptions - PI F%A cost centers, Colle Designated gifts, Faculty Development Fund Projects)
Special Projects - FD005	Special Projects include revenue and expenses related to the Ambassador Theatre Group Colonial lease, 2U Program, Paris College of Art Program, CAPA Sydney Program (pending), Frankiin University Switzerland (pending), or Beijing Program (pending). No other revenues or costs should be placed in this fund.	
Donor Designated - FD010	This fund is to be used for recording donor restricted revenues and allocations (donations received or spend rule distributions from donor endowed funds). When this fund is used, a Workday Gift must also be included for both revenues and expenses. To use gifts, the expense should be directly charged to this fund and to the specific gift that is being spent.	Gift Worktag must be used
Grants - FD012	This fund is to be used specifically for true grants, and only true grants. When this fund is used, a grant Worktag must also be used.	Grant Worktag must be used
Quasi Endowment - FD015	This fund is used only for Board/College designated endowed funds. No spending or revenue should be coded to this fund. The only transactions using this fund are College contributions to the endowment.	Gift Worktag must be used
Donor Endowment - FD016	This fund is used only for donor gifts to the endowment. Spendable distributions to donor designated funds will automatically pull from this fund. No other revenue or expenses should include this fund.	Gift Worktag must be used
Agency - FD018	Transactions related to NEWMAC, ProArts Consortium, and the Student Government Association should be charged to this fund. No other revenue or expenses should include this fund Worktag.	This fund must be used when using "Se project Worktags
Debt Service - FD023	This fund is solely used to record debt principal and interest payments. No other revenue or expenses should use this fund.	Debt Issuance Worktag must be used
Plant and Capital - FD024	This fund is used only for capital projects and depreciation. If expenses are being charged to a capital project, a "CP" project Worktag must also be included on the transaction.	This fund must be used when using "C project Worktags



COLLEGE Q FIN002							Ĺ	<u>}</u> 6
$\leftrightarrow$ FIN002 - Budget to Actuals by	Fund Actions							
✓ Details								
Organization Spend Plan Structure Emerson Operational Spend	Period FY 2020 - 03 - Sept Time Period Current Period YTD							
Revenue Plan Structure Emerson Operational Revenue	Time Period Content Period 110							
					1			
	What are the	available Funds	for a selected Co	ost Center				
	That are the							
8 Berns	Budget	Period Actuals	Actuals	Pre-Encumbrance	Encumbrance	Utilization	% Utilized	
		Period Actuals (3,514.49)	Actuals (17,278.84)	Pre-Encumbrance	Encumbrance	Utilization (17,278.84)	% Utilized	
Fund	Budget							
Fund	Budget -29,801	(3,514.49)	(17,278.84)	0	0	(17,278.84)	57.98%	
Fund Recenue FD010 Donor Designated	Budget -29,801 -29,801	(3,514.49)	(17,278.84)	0	0	(17,278.84)	57.98%	
Field Revenue Total Description Total Descriptio	1000pt 20001 20001 0	(3,514.49) D (3,514.49)	(17,278.84) 0 (17,278.84)	0 0 0 0	0	(17,278.84)	0.00%	
Find Revenue PD010 Danor Designated PD012 Grants Spend	Budget           -28301           -28301           -28301           -0           0           4.762555	(3,514.49) 0 (3,514.49) 366,852.23	(17,278.84) 0 (17,278.84) 826,646.37	0000	0 0 0 0 0 0 0 0 0 0 0 0 0 0 0 0 0 0 0	(17,278.84) 0.00 (17,278.84) 828,581.26	57.98% 0.00% 0.00% 17.40%	3

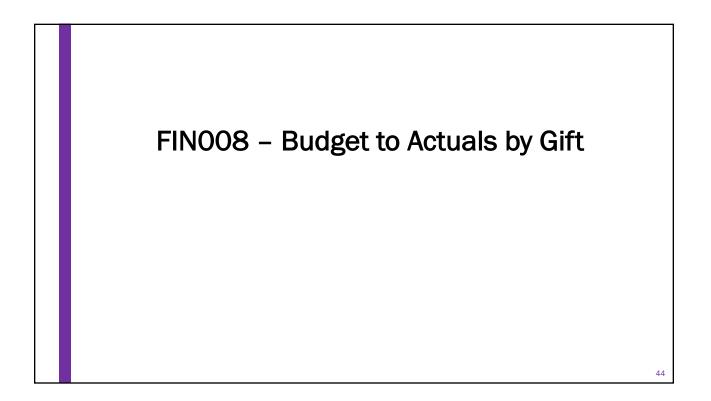




FIN00	3 – Budge	et to A	ctuals by Project			
	Emerson		Budget to Actuals by Project	Type "FIN003" in the search box report, then click the report name	, to find the e to launch	
	Categories Common Assets Banking	(esuits	Search Results 4 items Tasks and Reports FIN003 - Budget to Actuals by Project			
	9					41

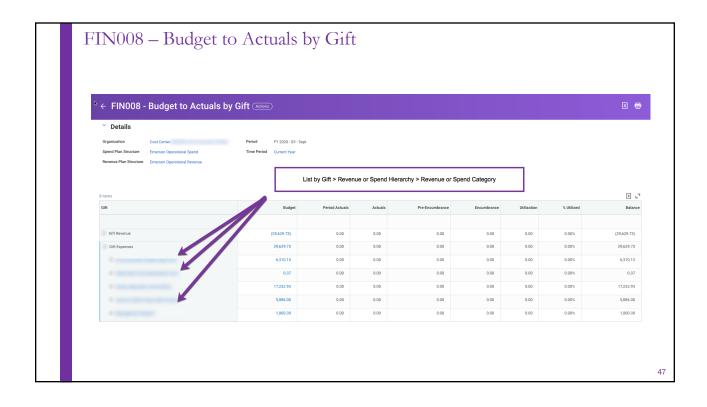
FIN003 – Bu	dget to Actu	als by Pro	ject	
Emerson Q	FIN003			
FIN003 - Bu	dget to Actuals by			
Organization *		≡ 1	<u> Г</u>	Select the Organization (Project) you want to view
Repeat Columns By		≡ 2	0	You can select multiple Projects you want to view You can select multiple Projects or Cost Centers NOTE: You will only see the Project(s) or Cost Center(s) you have access to
Fund		≡ 3	_ F	
Spend Plan Structure *	$\times~$ Emerson Operational Spend $~\cdots~$		2	Repeat Columns by Fund, optional prompt to view budget to actuals by Fund
Spend Plan Name		≡ 4		Select the Fund you want to view
Revenue Plan Structure *	× Emerson Operational Revenue		3	NOTE: You can select multiple Funds or leave blank to select all Funds
Revenue Plan Name		≡ 5	4	Select the corresponding Spend Plan Structure and Name for a given FY
Period *	× FY 2020 - 08 - Feb	≔ 6		
Time Period *	× Current Year …	≔ 7	5	Select the corresponding Revenue Plan Structure and Name for a given FY
Additional Options	$\times$ Include Payroll Details	≡ 8	6	Select the Period (Fiscal Month)
Filter Name	9		0	Select the Time Period you wish to view
Manage Filters 0 Saved Filters	Save		8	"Include Payroll Details" if you need to see name(s) of employee(s) charged to your Cost Center
ОК	Cancel		9	Save your filter (prompt) selections. These will be available next time you run your report

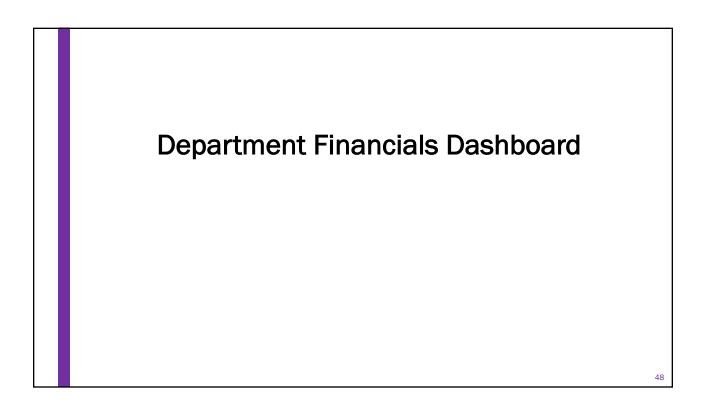
								_
← FIN003 - Budget to Actuals I	by Project Actions							
✓ Details								
Organization Project Hierarchy	Period FY 2020 - 03 - Sep	it						
Spend Plan Structure Emerson Operational Spend Revenue Plan Structure Emerson Operational Revenue	Time Period Current Year							
Revenue Plan Structure Emerson Operational Revenue								
		List by Project >	Revenue or Spen	d Hierarchy > Revenu	e or Spend Categ	ory		
12 items								
Project	Budget	Period Actuals	Actuals	Pre-Encumbrance	Encumbrance	Utilization	% Utilized	В
Project Revenue	(28,645.68)	0.00	0.00	0.00	0.00	0.00	0.00%	(28,645
Project Expenses	44,174.68	0.00	3,021.32	0.00	0.00	3,021.32	6.84%	41,15
0	39,415.68	0.00	0.00	0.00	0.00	0.00	0.00%	39,41
0	3,000.00	0.00	0.00	0.00	0.00	0.00	0.00%	3,00
0	1,600.00	0.00	2,862.32	0.00	0.00	2,862.32	178.90%	(1,262
©	159.00	0.00	159.00	0.00	0.00	159.00	100.00%	
Direct Expenses	159.00	0.00	159.00	0.00	0.00	159.00	100.00%	
Il Other and Miscellaneous	159.00	0.00	130.00	0.00	0.00	130.00	81.76%	2
SC20002 - Teaching Materials	0.00	0.00	130.00	0.00	0.00	130.00	0.00%	(130
SC20002 - Teaching Materials					0.00	0.00	0.00%	15
All Other and Miscellaneous	159.00	0.00	0.00	0.00	0.00	0.00	0.00%	

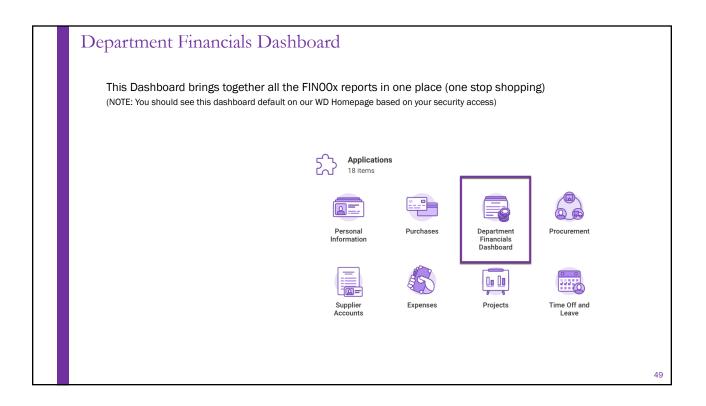


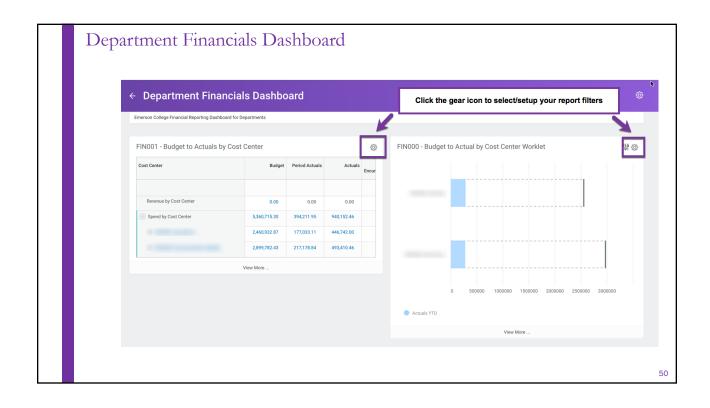
Emerson COLLEGE Search Result	
Categories	Search Results 2 items
Common Assets Banking	Tasks and Reports FIN008 - Budget to Actuals by Gift
Expenses	Common

FIN008 – Bud	dget to Ac	tuals b	y Gift		
Emerson COLLEGE	FIN008				
FIN008 - Bi	udget to Actua	ls by Gift	Actions		
Organization 🚽	•	= 1	_		
Spend Plan Structure 💙	K Emerson Operational Spend	≡ 2	1	Select the Organization (Gift) you want to view NOTE: you can select multiple Gifts or select by Cost Center Hierarchy	
Spend Plan Name		=			
Revenue Plan Structure 🕈	Emerson Operational Revenue	:≡	2	Select the corresponding Spend Plan Structure and Name for a given FY	
Revenue Plan Name		=			
Period	× FY 2020 - 03 - Sept	≔ 4	3	Select the corresponding Revenue Plan Structure and Name for a given FY	
Time Period 🔸	× Current Year	≡ 5		Select the Period (Fiscal Month)	
Book		:=			
Additional Options		≡ 6	5	Select the Time Period you wish to view	
Filter Name Manage Filters	7		6	"Include Payroll Details" if you need to see Names (Employees) related to Payroll Transactions	
0 Saved Filters	Save				
			-0	Save your filter (prompt) selections. These will be available next time you run your report	
					46

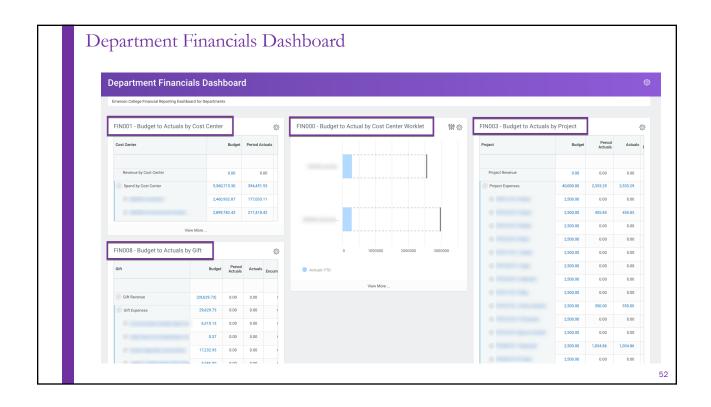


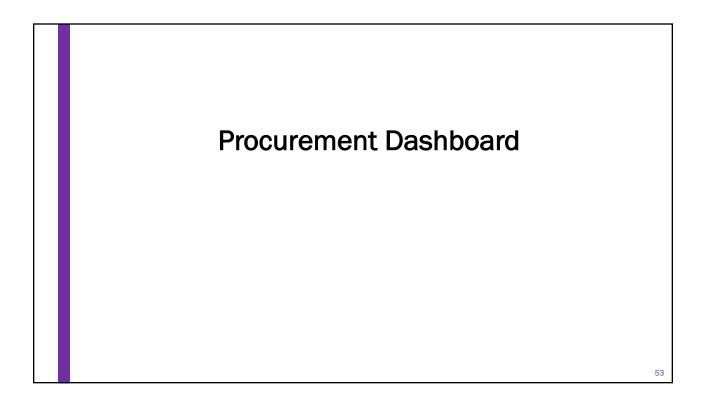


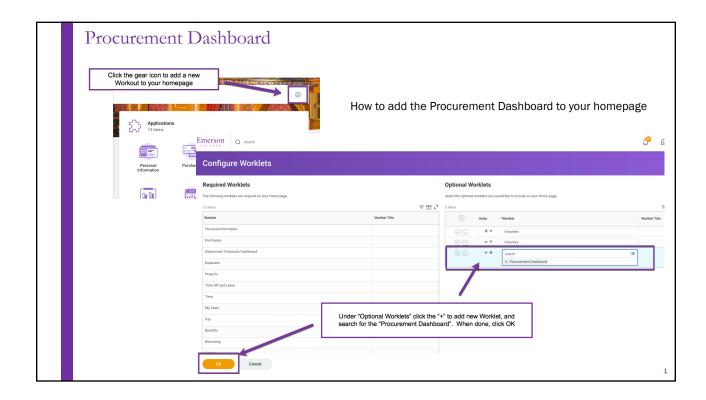


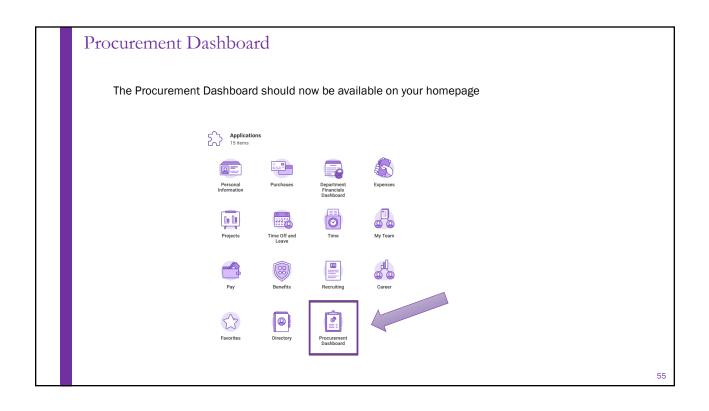


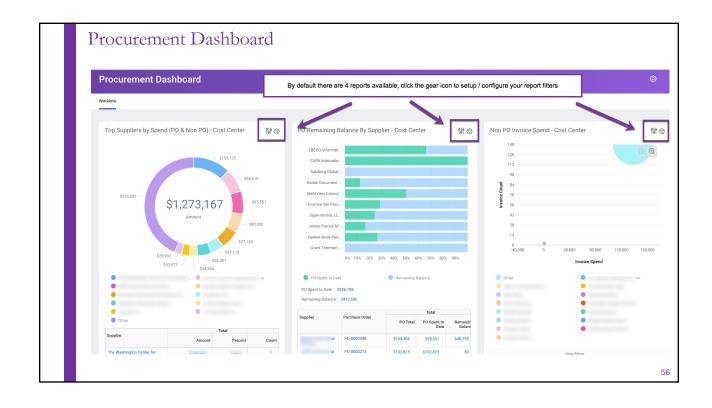
Department	Financials Dashboard	
Click the gear icc	on to configure the Department Financials Dashboard to add additional reports	
	Emerson Q family 20 Contract Q	•
	© Department Financials Dashboard @	j
	Emerson College Financial Reporting Databased for Departments	
Emerson Q FROM	FIN001 - Budget to Actuals by Cost Center 🛞 FIN000 - Budget to Actual by Cost Center Worklet 🗰 💿	
Configure Worklets		
Required Workleds The Manage wakes are registed on your degenered Prace on behaviour 2 - 2 - 2 - 2 - 2 - 2 - 2 - 2 - 2 - 2 -	boxetant and a set of	
FIN008 reports to y	lets" area to add the additional FIN003 and/or your Department Financials Dashboard When done click OK	
Салон		5





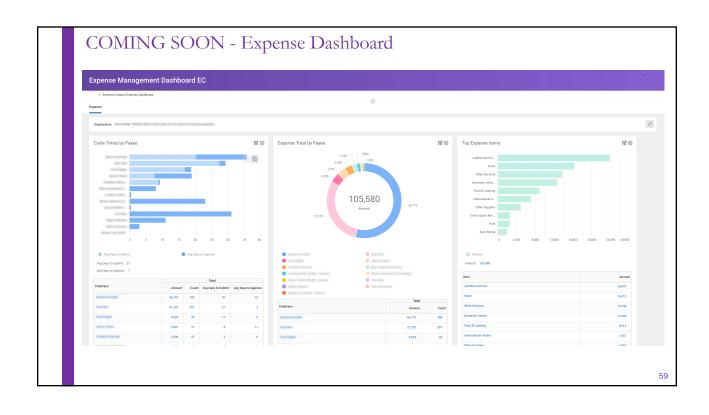




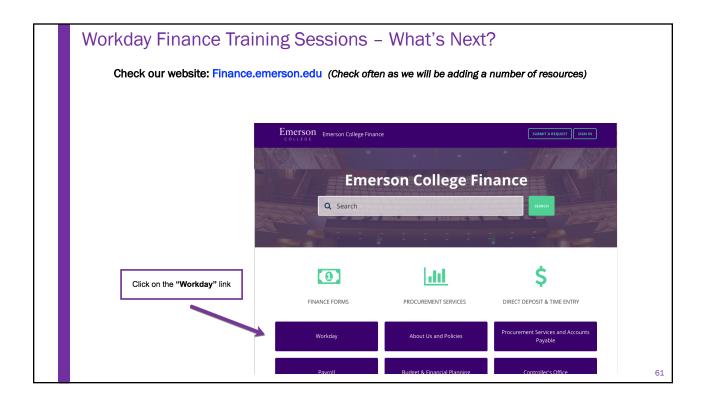












$\mathop{Emerson}_{{}_{COLLEGE}} Emerson \ College Final$	nce	SUBMIT A REQUEST SIGN IN
Emerson College Finance + Workday Workday		
Faculty How to Monitor and Track your Faculty Development Funds Faculty Training Guide	Banner FOAPAL to Workday Crosswalk Excel-based Banner to Workday Crosswalk (FOAPAL to Worktags)	Job Aids and Resources Learn More About Workday and Class Offrings Workday Financials Reporting Training Resources for Procurement and Accounts Payable Training Resources for HR Training Resources for Payroll Finance 101 SEE ALL 9 ARTICLES

